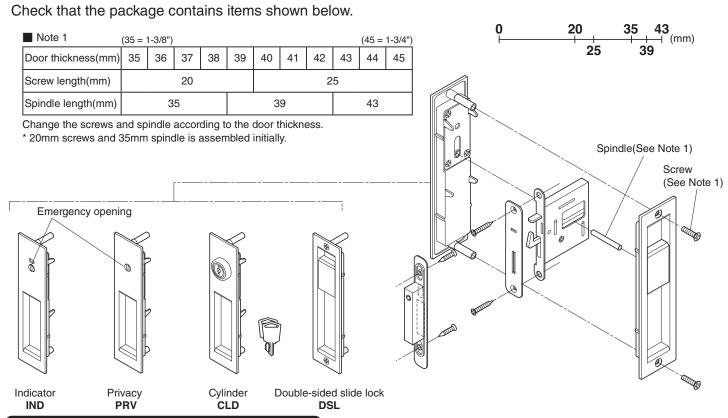
Sliding Door Latch, Model HC-3051 Installation Instruction

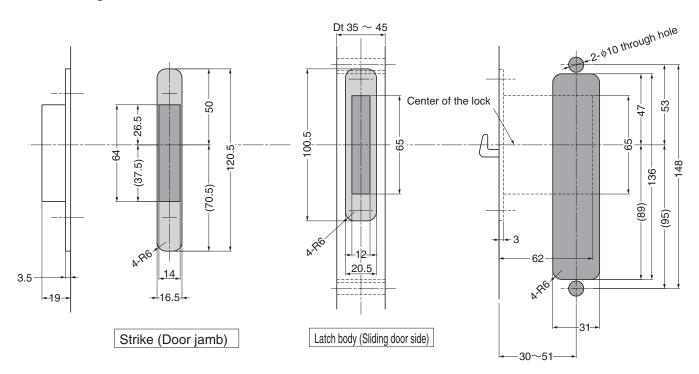
Please read this instruction sheet carefully for proper installation and operation. This instruction sheet should be kept after installation.

Parts composition



Door jamb and door preparation

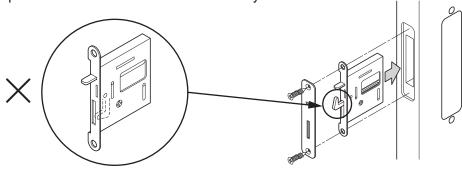
Refer to drawings below for bore dimensions.

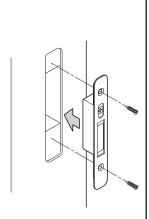


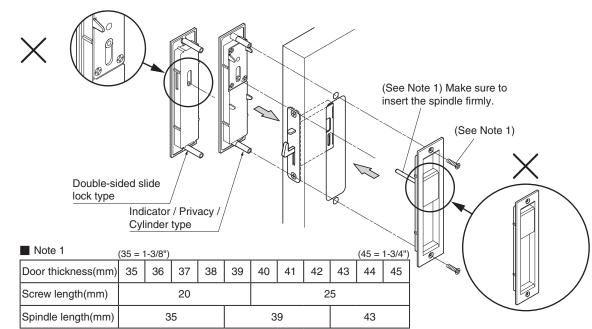


Installing procedures

Do not use impact driver. Fasten/loosen the screw by hand driver.



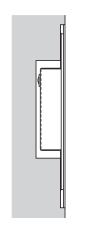




Change the screws and spindle according to the door thickness.

Adjustment to the strike plate

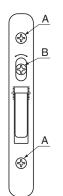
Checking the operation of Latch

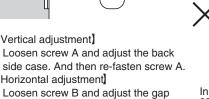


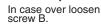
[Vertical adjustment]

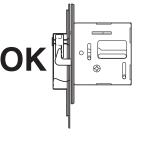
[Horizontal adjustment]







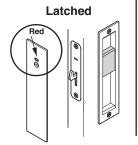






In case over loosen the screw B.





Emergency opening (only in IND, PRV models)



Cautions

- This product is for the residential interior sliding door. And it is not recommended for outdoors or commercial application.
- · The cylinder is not applicable for high security application.
- · Do not use this in place high humidity.
- · Sugatsune is not liable for any damage or inquiry caused by improper installation or operation.

SUGATSUNE KOGYO CO.,LTD.

between door and door frame.

Phone: +81 3 3866 2260 F a x : +81 3 3866 4447 E-mail: export@sugatsune.co.jp Website: www.sugatsune-intl.com

SUGATSUNE KOGYO (UK) LTD.

Phone: +44 118 9272 955 F a x: +44 118 9272 871 E-mail: sales@sugatsune.co.uk Website: www.sugatsune.co.uk

SUGATSUNE AMERICA, INC.

Phone: +1 310 329 6373 F a x : +1 310 329 0819 E-mail: sales@sugatsune.com Website: www.sugatsune.com

SUGATSUNE SHANGHAI CO., LTD.

Phone: +86 21 3632 1858 F a x : +86 21 3632 1868 E-mail: lamp@sugatsune.com.cn Website: www.sugatsune.com.cn

^{* 20}mm screws and 35mm spindle is assembled initially.